ET-6C End Termination Kit INSTALLATION PROCEDURES

To be used in conjunction with Thermon connection kits MADE IN USA





The Heat Tracing Specialists®

ET-6C

The ET-6C Kit is used for end circuit termination of BSX, RSX, and VSX self-regulating heating cables.

Kit Contents . . .





Item	Quantity	Description
1	1	End Cap
2	1	RTV Tube

Tools Required . . .



Installation Instructions

Warnings . . .

- · Due to the risk of electrical shock, arcing and fire caused by product damage or improper usage, installation or maintenance, a ground-fault protection device is required.
- · Installation must comply with Thermon requirements (including form PN 50207 for Ex systems) and be installed in accordance with the NEC, CEC, or any other applicable national and local codes.
- · Component approvals and performance ratings are based on the use of Thermon specified parts only.
- Keep ends of heating cable and kit components dry before and during installation.
- Store in a dry location.

Certifications/Approvals 1 . . .






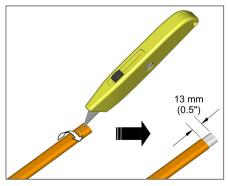


IP66 NEMA/Type 4X **Ordinary & Hazardous Locations** Listed Heat Tracing Cable System 137M Certifications vary by cable type. See product specification sheets for additional information.

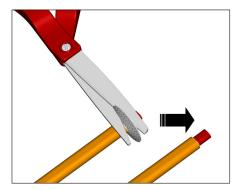
Installation Instructions for BSX, RSX, VSX







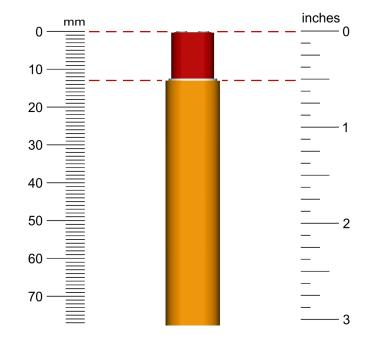
2. Cut and remove overjacket.



3. Trim away exposed braid from cable.

4. Fill the end cap with RTV sealant and apply a circumferential bead to cable [minimum of 3 mm (0.12") wide]. Slide end cap onto end of cable.

Cable Take-off for BSX, RSX, TSX, VSX



THERMON . . . The Heat Tracing Specialists®



Corporate Headquarters 100 Thermon Dr. • PO Box 609 San Marcos, TX 78667-0609 Phone: +1 512-396-5801

For the Thermon office nearest you visit us at . . www.thermon.com