

Neo-Dyn[®] Series 130P Pressure Switch/Tamper Resistant

Compact, versatile pressure switch well suited for hazardous or corrosive atmospheres. For low to mid-range pressure applications. Features efficient Nega-Rate® Belleville disc spring for superior set point stability and is field adjustable using 1/8" allen wrench through the port. Once adjustments are made and the switch is installed, it becomes tamper proof.

Operating Pres	Operating Pressure Data										
Adjustable Range	Adjustable Set Point Range		Deadband	Maximum Recommended	Proof						
Number	Increasing	Decreasing	(approximate)	System Pressure	Pressure						
1	2 to 12	1 to 11	1	600	1000						
2	10 to 30	7 to 27	3	600	1000						
3	30 to 50	25 to 45	5	600	1000						
4	50 to 70	44 to 64	6	600	1000						
5	70 to 120	60 to 110	10	600	1000						
6	120 to 170	105 to 155	15	600	1000						

All values given in psig.

Standard Specifications

Electrical

Snap action electrical switch assembly listed by Underwriters' Laboratories, Inc., Factory Mutual and CSA International

Electrical Connection

1/2 NPT male conduit connection with PVC insulated 18 AWG, 18" long leads

Pressure Connection

1/4 NPT Male

Temperature Range*

Ambient: -40°F to +180°F (-40°C to +82°C) Media: -40°F to +300°F (-40°C to +149°C)

*Temperature limits change with O-Ring selection. See Electrical Assembly specification sheet for Temperature Class Ratings.

Adjustment

1/8" allen wrench through port

Shipping Weight

Approximately 16 ounces



Ordering Sequence — Select desired option for each category

OPTIONS

Wetted Material

1 Aluminum port, Teflon coated polyimide diaphragm, Buna-N O-Ring

4 316 stainless steel port, Teflon coated polyimide diaphragm, Buna-N O-Ring

Adjustable Range

1	1 psig dec.	to	12 psig inc.	(0.1 bar dec.	to	0.8 bar inc.)
2	7 psig dec.	to	30 psig inc.	(0.5 bar dec.	to	2.1 bar inc.)
3	25 psig dec.	to	50 psig inc.	(1.7 bar dec.	to	3.4 bar inc.)
4	44 psig dec.	to	70 psig inc.	(3.0 bar dec.	to	4.8 bar inc.)
5	60 psig dec.	to	120 psig inc.	(4.1 bar dec.	to	8.3 bar inc.)
6	105 psig dec.	to	170 psig inc.	7.2 bar dec.	to	11.7 bar inc.)

Electrical Form

C 11 amp, 1/4 hp at 125 or 250 VAC; 5 amp resistive, 3 amp inductive at 28 VDC; .5 amp resistive at 125 VDC

CC 11 amp, 1/4 hp at 125 or 250 VAC; 5 amp resistive, 3 amp inductive at 28 VDC; .5 amp resistive at 125 VDC

Enclosure

Explosion proof, hermetically-sealed electrical assembly, EX d IIC.

Part Numbers 057-0770 & 057-0772 (Form C) and 057-0771 & 057-0773 (Form CC).

Agency listings include **Underwriters Laboratories**, **Inc.**, **CSA International**, **Factory Mutual**, and **Inmetro**. Division 1 and 2, Class I, Groups A, B, C, and D; Class II, Groups E, F, and G.

NEMA 4X, 7, and 9; IP66. Leads are factory sealed and Pressure Switches are Dual Seal Certified.

Miscellaneous

A Epoxy paint exterior — extra protection for severe environments

B Viton O-Ring

C EPR O-Ring

H 316 Stainless steel body

I 3/4 NPT conduit box with terminal strip (Groups C & D only, not available with N option)

M Gold electrical contacts for extremely low current applications

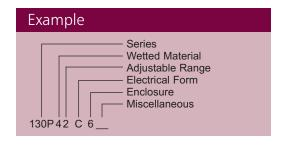
N ATEX and IECEx with CE Mark

72" Electrical free leads

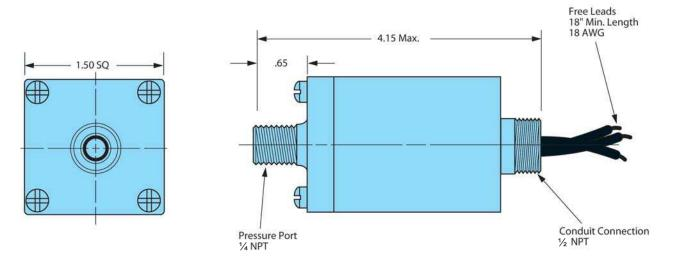
S Stainless steel diaphragm — (Wetted Material 4 only)

Ordering Procedure


- When factory presetting is desired, stipulate set point, increasing or decreasing
- Insert available option number or letter designation as required



Envelope Dimensions



Electrical Form



Basic Principles of Design

